

Pocket-sized, Performance-packed, User-friendly and Fast



Features

- Test MM and SM, point-to-point and PON
- World's first Penta OTDR adds Live PON test
- Detects closely spaced events without sacrificing range
- LinkMap icons clearly identify event type & pass/fail status
- Best-in-class 20 m PON dead zone
- Print-to-PDF plus internal & external data storage
- Integrated Source, Power Meter, Visual Fault Locator
- Bluetooth & WiFi communications
- Tether-free connector inspection with FOCIS Flex/Duel
- Rugged, lightweight, hand-held for field use
- 5" 800 x 480 color touchscreen LCD

Applications

- OTDR and Insertion Loss test & reporting
- Fast, accurate pt-to-pt & PON verification & troubleshooting
- Locate faults exceeding industry or user pass/fail thresholds
- Visually pinpoint location of macro-bends or breaks

Performance-packed: With SmartAuto multi-pulse acquisition, 37 dB dynamic range and best-in-class dead zones, FlexScan Quad/Penta OTDRs test multimode and single-mode networks – including FTTH PONs and POLANs up to 1:64 split ratio – while still detecting and measuring events <2 meters apart.

User-friendly: FlexScan OTDRs enable both expert and novice technicians to quickly, reliably and accurately detect, locate, identify and measure optical network components and faults. After applying industry-standard or user-set pass/fail criteria, the network is displayed using FlexScan's intuitive, icon-based LinkMap view. Results may be printed to PDF and stored internally or externally. FlexScan automates test setup, shortens test time and simplifies results interpretation, improving test efficiency and cost.

Pocket-sized: FlexScan OTDRs truly fit in your pocket, yet still deliver all-day battery operation plus a large, bright, indoor/outdoor, 5-inch 800x480 touchscreen display. With large touch controls, you'll never need a stylus.

All-in-one test capability: With optional connector inspection, integrated optical light source, power meter and VFL, FlexScan provides an all-in one solution, ensuring technicians have everything they need to locate and resolve optical network issues. Uploaded results may be viewed and professional reports may be generated using the included Windows-compatible TRM® 2.0 Test Results Manager software.

Available in Convenient, Cost-saving Installation and Troubleshooting Kits: Bundle FlexScan with choice of launch cable, FOCIS Flex connector inspection probe and tips, and/or AFL's universal optical fiber identifier (OFI).

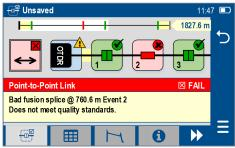


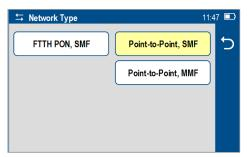




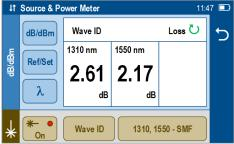












SmartAuto Dramatically Reduces Test Time

In SmartAuto mode, FlexScan OTDRs automatically analyze and test the network using a variety of network-optimized settings to precisely locate, characterize and identify network events. Loss and reflectance is measured for connectors, splices, splitters and macro-bends. For even greater ease-of-use, FlexScan checks for live fiber and verifies OTDR launch quality before initiating a test.

LinkMap Simplifies Network Troubleshooting

LinkMap enables even novice users to easily and accurately troubleshoot optical networks. LinkMap presents an icon-based view of the tested network clearly identifying fiber start, end, connectors, splices, PON splitters, and macro-bends.

A LinkMap Summary provides end-to-end link length, loss and ORL. Loss and reflectance of detected events is compared to industry-standard or user-settable pass/fail thresholds and displayed with clear pass/fail indications. Users can instantly toggle between LinkMap and Trace views.

Multimode & Single-mode plus PON Testing in One OTDR

FlexScan Quad/Penta OTDRs are the ideal test tool for verifying and/or maintaining both single-mode and multimode networks. Unlike most Quad OTDRs, FS300 Quad/Penta OTDRs test both point-to-point networks and FTTH PONs/Passive Optical LANs (POLANs). FS300-326 is the world's first Penta OTDR combining 850/1300 MM test with 1310/1550/1650 SM test for both in- and out-of-service PON testing.

Bluetooth and WiFi for Faster Connectivity

Pair FlexScan with AFL's FOCIS Flex or FOCIS Duel connector inspection probe for fast, easy connector end-face inspection. FOCIS Flex and FOCIS Duel provide auto-focus, auto-centering, IEC pass/fail analysis, and Bluetooth transfer of images and pass/fail results to FlexScan for display and/or archiving with OTDR results. Additionally, transfer FlexScan results wirelessly in the field to a mobile smart device for sharing via email or archiving in the cloud.

Complete OTDR, OLTS & VFL Testing with a Single Tool

FlexScan optionally includes a Wave ID optical light source (OLS) and optical power meter (OPM). With Wave ID, the OPM auto-synchronizes to a single or multi-wavelength Wave ID optical signal transmitted by an AFL light source. The OPM reports detected wavelengths and measures power and loss at each wavelength, saving significant test time and eliminating setup errors.

The integrated Visual Fault Locator's eye-safe red laser enables users to visually pinpoint the location of macro-bends and fiber breaks often found in splice closures and fiber cabinets.



Specifications^a

OTDR	MULTIMODE	SINGLE-MODE	
Emitter Type	Laser		
Safety Class ^b	Class I		
Fiber Type	Multimode; compatible with OM1-OM5	Single-mode; compatible with all G.65x	
Wavelengths ^c	850/1300 ±20 nm	1310/1550 ±20 nm; 1650 ±20 nm (Penta OTDR only)	
Network Type	Point-to-point	Point-to-point & PON up to 1:64	
Connector Type	User-specified APC or UPC ferrule with interchangeable UCI adapters		
Dynamic Range ^d	≥29/29 dB @ 850/1300 nm	≥37/36/37 dB @ 1310/1550/1650 nm	
Event Dead Zone ^e	≤0.8 m @ 850/1300 nm typical	≤0.8 m @ 1310/1550 nm typical	
Attenuation Dead Zone ^f	≤3.0 m	≤3.5 m	
PON Dead Zone ⁹	Not applicable	≤20 m	
Pulse Widths	3, 5, 10, 20, 30, 50, 100, 200, 300, 500 ns; 1 μs	3, 5, 10, 20, 30, 50, 100, 200, 300, 500 ns; 1, 2, 3, 5, 10, 20 μs	
Range Settings	250 m to 30 km	250 m to 240 km	
Data Points	Up to 300,000		
Data Spacing	≤5 cm to ≤8 m		
Group Index of Refraction	1.3000 to 1.7000		
Distance Uncertainty	±(1 + 0.0025% x distance + data point spacing) m		
Linearity	±0.03 dB/dB		
Loss Resolution	0.001 dB		
Reflectance Range	850: -20 to -58 dB; 1300: -20 to -63 dB	1310: -20 to -65 dB; 1550: -20 to -65 dB	
Reflectance Resolution	0.01 dB		
Reflectance Accuracy	±2 dB		
ORL Range	20 to 60 dB		
ORL Resolution	0.01 dB		
ORL Accuracy	±2 dB over range 30 to 55 dB; ±4 dB over range 20-30 dB and 55-60 dB		
Trace File Format	.SOR, Telcordia SR-4731 Issue 2		
OTDR Results Storage	Internal or external USB memory		
Internal Storage	Minimum 4 GB internal non-volatile memory (App SW + > 1000 traces)		
Internal Launch Fiber	≥30 m internal MM launch fiber ≥50 m internal SM launch fiber		
OTDR Modes	Supports SmartAuto, Expert, Real-Time for PON & point-to-point networks		
Real-time Refresh Rate	1 to 4 Hz		
Live Fiber Protection	No OTDR damage when connected to live fiber delivering ≤ +3 dBm at wavelength(s) in range 825 to 1675 nm		
Live Fiber Detection	Reports live fiber with input signal ≥ -35 dBm for wavelength(s) in range 825 to 1675 nm		

Notes:

- a. All specifications valid at 25 $^{\circ}\text{C}$ unless otherwise specified.
- b. FDA 21 CFR 1040.10 & 1040.11, IEC 60825-1: 2014.
- c. Measured with laser in CW mode at 23 $^{\circ}$ C ± 3 $^{\circ}$ C.
- d. SNR=1, longest range and pulse width, 3 minute averaging.
- e. Maximum distance between two points 1.5 dB down each side of a reflective peak caused by an event with a -45 dB (or smaller) reflectance. Test pulse width is 3 or 5 ns.
- f. Maximum distance from the start of a trace spike caused by an event with a -45 dB (or smaller) reflectance, to the point where the trace returns to and stays within ±0.5 dB of backscatter. Test pulse width is 3 or 5 ns.
- g. Recovery to within 0.5 dB of backscatter after 1:16 splitter (≤13 dB loss) using 100 ns pulse width.



Specifications^a

OPM - OPTICAL POWER METER (P1 Option)		
Calibrated Wavelengths	850, 1300, 1310, 1490, 1550, 1625, 1650 nm	
Detector Type	InGaAs PIN, 2 mm diameter	
Measurement Range	+3 to -70 dBm	
Tone Auto-Detect	270 Hz, 330 Hz, 1 kHz, 2 kHz	
Tone Detect Range	+3 to -50 dBm @1300, 1310, 1550 nm; +3 to -40 dBm @850 nm;	
Wave ID	Auto-synchronizes & measures 1, 2 or 3 wavelengths	
Wave ID Range	+3 to -50 dBm @1300, 1310, 1550 nm; +3 to -40 dBm @850 nm	
Multi-Fiber Channel ID	Detects and reports Multi-Fiber channel ID (MFI)	
MFI Detect Range	+3 to -35 dBm @1550 nm	
Accuracy	±5% @ -10 dBm	
Linearity	±0.1 dB (-3 to -40 dBm); ±0.25 dB (-40 to -50 dBm)	
Resolution	0.01 dB	
Measurement Units	Power in dBm, nW, μW, mW; Loss in dB	

OLS - OPTICAL LIGHT SOURCE (P1 Option)		
Wavelengths	850/1300/1310/1550 nm; 1650 nm (Penta only)	
Emitter Type	Laser	
Safety Class ^b	Class I	
Launch Condition	Controlled Launch at 850 nm (comparable to encircled flux on OM4 fiber)	
Center λ (CW Mode)	±20 nm	
Spectral Width	5 nm maximum (FWHM, CW Mode)	
Internal Modulation	270 Hz, 330 Hz, 1 kHz, 2 kHz, CW, Wave ID	
SM Output Stability	Short-term ^c : ≤0.20 dB; Long-term ^d : ≤0.20 dB	
MM Output Stability	Short-term ^e : $\leq \pm 0.1$ dB; Long-term ^f : $\leq \pm 0.15$ dB	
Output Power	1310/1550/1650 nm: -1 dBm ±1.5 dB (CW, SMF-28) 850/1300 nm: -3 dBm ±1.5 dB (CW, 50 µm MMF)	

VFL - VISUAL FAULT LOCATOR		
Emitter Type	Laser, Class IIIa (FDA 21 CFR 1040.10 and 1040.11); Class 3R (IEC 60825-1:2014)	
Wavelength	635 nm ± 10 nm	
Output Power	1.5 mW (~+2 dBm ±0.5 dB) into SMF-28	
Modes	CW and 1 Hz flashing	

Notes:

- a. All specifications valid at 25 °C unless otherwise specified.
- b. (FDA 21 CFR 1040.10 and 1040.11, and IEC 60825-1:2014)
- c. Typical maximum deviation over 15 minute after 25 minute warm-up.
- d. Typical maximum deviation over 8 hours after 1 hour warm-up.
- e. 15 minutes after 15 minutes warm-up.
- f. 8 hours after 1 hour warm-up.

GENERAL	GENERAL		
Size (in boot)	≤98 x 175 x 52.5 mm		
Weight	≤0.6 kg		
Operating Temperature	-10 °C to +50 °C, 0 to 95% RH (non-condensing)		
Storage Temperature	-30 °C to +70 °C, 0 to 95% RH (non-condensing)		
Power	Rechargeable Lithium polymer battery; AC adapter		
AC Adapter	100-240 VAC, 50-60 Hz input; 5VDC, 2A output		
Battery Life (OTDR)	≥12 hours, Telcordia test conditions, 4 hours recharge		
Display	5-inch color LCD, 800 x 480 pixels, backlit		
Shock and Vibration	GR-196-CORE, drop test, 1 m, 6 planes		
Dust Protection	GR-196-CORE, rubber dust caps for all ports		
OTDR/OLS Ports	MM: UPC; SM: UPC or APC; includes tool-free,		
	interchangeable SC adapters		
OPM and VFL Ports	Universal, 2.5 mm adapter (SC, FC, ST); others available		
USB Ports	USB host port; micro-USB function port		
Bluetooth Interface	W1 option; compatible with Windows PC and Android		
WiFi Interface	W1 option; compatible with IEEE 802.11 / WLAN		
CE Safety	Compliant with EN61010-1		
CE EMI/RFI	EN55011, EN61326-1, GR-196-CORE 4.5.1		
RoHS	Compliant with RoHS directive 2011/65/EU		

FlexScan Accessories and Adapters

DESCRIPTION	AFL NO.	
FlexScan wrist strap		1400-05-0230PZ
FlexScan neck strap, 36"		1400-05-0231PZ
Soft carry case for FlexScan,	Fiber Ring, FOCIS Flex, OFI	1400-01-0167PZ
Vehicle charger, 12 VDC to 5	VDC @ 2 A	4050-00-0033MR
AC adapter 100-240 VAC to	5 VDC	4050-00-0931PR
Replacement Li-Pol Battery P	ack; 3.7 VDC, 6.8 AH	3900-06-0001MR
Cable, USB-micro B, 5 pin, 6	ft	6000-00-0031MR
5V USB charging cable type	A to barrel	6000-00-0034PR
Bundle of 5V USB charging cable and 10K mAh external USB battery pack		4050-01-0001PR
TRM® 2.0 upgrade from Basic to Advanced software		TRM-00-0920PR
One-Clicks, fluid, wipes, etc.	See www.AFLglobal.com	Cleaning Supplies
	FC	2900-50-0002MR
	SC	2900-50-0003MR
Adapters for OTDR/OLS port	ST	2900-50-0004MR
	LC	2900-50-0006MR
	SC/APC	2900-50-0011MR
	FC	2900-52-0001MR
	SC	2900-52-0002MR
A L C ODM	ST	2900-52-0003MR
Adapters for OPM port	LC	2900-52-0004MR
	2.5 mm Universal	2900-52-0005MR
	1.25 mm Universal	2900-52-0006MR
A L	2.5 mm Universal	2900-50-0007MR
Adapters for VFL port	1.25 mm Universal	2900-50-0010MR



FlexScan FS300 Quad/Penta OTDR Kit Configurations

FlexScan FS300 models are available in four kit configurations: Basic, PLUS, PRO and BI/BIPM. All kits include FS300 with AC charger, battery, carry strap, SC/2.5 mm connector adapters, TRM 2.0, quick reference user guide and carry case. PLUS Kits add 150 m fiber rings and One-Click cleaner. PRO kits additionally include a FOCIS Flex auto-focusing connector inspection probe with IEC pass/fail analysis and two adapter tips. BI/BIPM kits expand on PRO Kits by adding a bend-insensitive fiber identifier with optional power meter (OFI-BI or OFI-BIPM).

Ordering Information

FS300-[MOD]-[KIT]-[PW]-[C]-[LNG]-[AC]-[FR1]-[FR2]-[TIP]* where:

[MOD]	FS300 FlexScan OTDR Configuration		
325	Quad OTDR (850/1300 Multimode + 1310/1550 Single-mode)		
326	Penta OTDR (850/1300 Multimode + 1310/1550/1650 Single-mode)		
[KIT]	FS300 FlexScan Kit Configuration		
BAS	Basic kit with soft case, TRM 2.0® Basic, USB cable		
PLUS	PLUS kit adds 150 m SMF & MMF fiber rings and One-Click cleaner		
PRO	PRO kit adds fiber rings, One-Click cleaner, FOCIS Flex with 2 tips		
BI	BI Complete Kit adds OFI-BI to PRO Kit		
BIPM	BIPM Complete Kit adds OFI-BIPM to PRO Kit		
[PW]	Power Meter / Wireless option		
P0-W0	No Source or Power Meter; No Bluetooth/WiFi; includes soft case		
P0-W1	No Source or Power Meter; includes Bluetooth/WiFi, soft case		
P1-W1	Includes Source, Power Meter & Bluetooth/WiFi, soft case		

[C]	OTDR / Source Connector Type
Α	APC (recommended)
U	UPC

[LNG]	Language	
ENG English		
CHS	Chinese Simp.	
CHT	Chinese Trad.	
CZE Czech		
DEU	German	
DNK	Danish	

[LNG]	Language	
FIN	Finnish	
FRA	French	
ITA	Italian	
JPN	Japanese	
KOR	Korean	
NOR	Norwegian	

uage	[LNG]	Language
sh	POL	Polish
h	POR	Portuguese
ı	SPA	Spanish
iese	TUR	Turkish
n		
ogian		

[AC]	Destination Country	AC Plugs
US	USA	2-pin, US
EU	European Union	2-pin, EU
UK	United Kingdom	2-pin, UK
CN	China, Australia	2-pin, SAA

[FR1]	150 m SMF Fiber Ring
Blank	N/A in Basic kits
SC/SC	FR1-SM-150-SC-SC
SC/FC	FR1-SM-150-SC-FC
SC/LC	FR1-SM-150-SC-LC
SC/ST	FR1-SM-150-SC-ST
SC/ASC	FR1-SM-150-SC-ASC
SC/AFC	FR1-SM-150-SC-AFC
SC/ALC	FR1-SM-150-SC-ALC
LC/LC	FR1-SM-150-LC-LC
LC/ASC	FR1-SM-150-LC-ASC
LC/ALC	FR1-SM-150-LC-ALC

[FR2]	150 m OM2 (50 μm)
Blank	N/A in Basic kits
SC/ST2	FR1-M5-150-SC-ST
SC/SC2	FR1-M5-150-SC-SC
ST/ST2	FR1-M5-150-ST-ST
ST/LC2	FR1-M5-150-ST-LC
SC/LC2	FR1-M5-150-SC-LC

150 m SMF Fiber Ring
FR1-SM-150-ASC-FC
FR1-SM-150-ASC-ST
FR1-SM-150-ASC-ASC
FR1-SM-150-ASC-AFC
FR1-SM-150-ASC-ALC
FR1-SM-150-ALC-ALC
FR1-SM-150-FC-FC
FR1-SM-150-FC-ST
FR1-SM-150-FC-LC
FR1-SM-150-FC-AFC
FR1-SM-150-AFC-AFC

[FR2]	150 m OM1 (62.5 μm)
SC/ST1	FR1-M6-150-SC-ST
SC/SC1	FR1-M6-150-SC-SC
ST/ST1	FR1-M6-150-ST-ST
ST/LC1	FR1-M6-150-ST-LC
SC/LC1	FR1-M6-150-SC-LC

[TIP]*	FOCIS Flex Tips & Cleaning (PRO only)
Blank	Option not available in Basic and PLUS kits
SC	SC-UPC bulkhead tip, 2.5 mm UPC ferrule tip, 2.5 mm One-Click
FC	FC-UPC bulkhead tip, 2.5 mm UPC ferrule tip, 2.5 mm One-Click
LC	LC-UPC bulkhead tip, 1.25 mm UPC ferrule tip, 1.25 mmOne-Click
ASC	SC-APC bulkhead tip, 2.5 mm APC ferrule tip, 2.5 mm One-Click
AFC	FC-APC bulkhead tip, 2.5 mm APC ferrule tip, 2.5 mm One-Click
ALC	LC-APC bulkhead tip, 1.25 mm APC ferrule tip, 1.25 mm One-Click

^{*}For additional FOCIS Flex adapter tips, see FOCIS Flex data sheet or Buyer's Guide.





International Sales and Service Contact Information

Available at www.AFLglobal.com/Test/Contacts